1 - What is your positi	on with the	university	y?								
Response Option			Weight	Frequency	Percent		Perc	ent Res	onses		Means
Administrator/Director			(1)	18	22.22%						
Staff			(2)	63	77.78%						
						0	25	50	75	100	
Response Rate											
81/188 (43.09%)											

2 - Please rate the fol	lowing state	ments ac	cording to	their accura	су.						
MUW uses a well-defi	ned proces	s to estab	lish, evalu	ate, and cha	nge its unive	rsity (goals.				
Response Option			Weight	Frequency	Percent		Perc	ent Re	sponses		Means
Strongly Agree			(1)	22	25.88%						
Agree			(2)	54	63.53%						
Disagree			(3)	5	5.88%						1.82
Strongly Disagree			(4)	1	1.18%	ı					
Not Applicable			(0)	3	3.53%						
						0	25	50	75	100	Question
Response Rate	Mean	STD									
85/188 (45.21%)	1.82	0.59									

I am aware of how the	university	processe	s work.								
Response Option			Weight	Frequency	Percent		Perc	ent Resp	onses		Means
Strongly Agree			(1)	22	25.58%						
Agree			(2)	52	60.47%						
Disagree			(3)	7	8.14%						1.84
Strongly Disagree			(4)	1	1.16%	1					
Not Applicable			(0)	4	4.65%						
						0	25	50	75	100	Question

2 - Please rate the fol	lowing state	ements ac	cording to	their accura	cy.							
The university planni	ng process	es are gui	ded by Ml	JW's mission								
Response Option			Weight	Frequency	Percent		Perc	ent Re	spon	ses		Means
Strongly Agree			(1)	25	29.76%							
Agree			(2)	54	64.29%							
Disagree			(3)	4	4.76%							1.75
Strongly Disagree			(4)	0	0.00%							
Not Applicable			(0)	1	1.19%	ı						
						0	25	50		75	100	Question
Response Rate	Mean	STD										
84/188 (44.68%)	1.75	0.54				•	<u></u>	•			<u></u>	

The President activel	y encourage	es the pla	nning pro	cess.							
Response Option			Weight	Frequency	Percent		Perc	ent Resp	onses		Means
Strongly Agree			(1)	34	40.00%						
Agree			(2)	45	52.94%						
Disagree			(3)	4	4.71%						1.67
Strongly Disagree			(4)	1	1.18%	1					
Not Applicable			(0)	1	1.18%	ı					
						0	25	50	75	100	Question

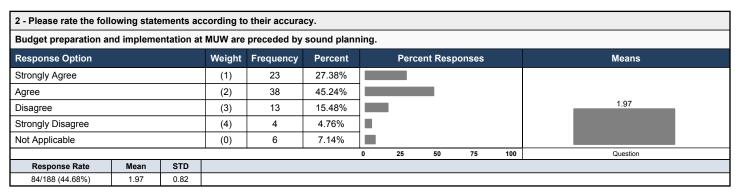
2 - Please rate the fol	lowing state	ements ac	cording to	their accura	cy.						
I actively participate	in the plann	ing proce	ss of my d	epartment.							
Response Option			Weight	Frequency	Percent		Perc	ent Res _l	oonses		Means
Strongly Agree			(1)	34	41.46%						
Agree			(2)	30	36.59%						
Disagree			(3)	12	14.63%		l				1.77
Strongly Disagree			(4)	2	2.44%						
Not Applicable			(0)	4	4.88%						
			1	'		0	25	50	75	100	Question
Response Rate	Mean	STD	·				<u> </u>				
82/188 (43.62%)	1.77	0.80									

2 - Please rate the fol	lowing state	ments ac	cording to	their accura	су.						
My department regula	arly formula	tes outco	mes with	achievement	targets for tl	ne unit					
Response Option			Weight	Frequency	Percent		Perc	ent Re	sponses		Means
Strongly Agree			(1)	37	43.53%						
Agree			(2)	41	48.24%						
Disagree			(3)	6	7.06%						1.66
Strongly Disagree			(4)	1	1.18%	ı					
Not Applicable			(0)	0	0.00%						
						0	25	50	75	100	Question
Response Rate	Mean	STD									
85/188 (45.21%)	1.66	0.66									

2 - Please rate the fol	lowing state	ements ac	cording to	their accura	су.						
The outcomes with a	chievement	targets of	f my depai	rtment are co	nsistent with	n its m	nission.				
Response Option			Weight	Frequency	Percent		Perce	ent Resp	onses		Means
Strongly Agree			(1)	38	44.71%						
Agree			(2)	39	45.88%						
Disagree			(3)	5	5.88%						1.63
Strongly Disagree			(4)	1	1.18%	ı					
Not Applicable			(0)	2	2.35%						
			1			0	25	50	75	100	Question
Response Rate	Mean	STD	·	·							_
85/188 (45.21%)	1.63	0.66									

	mevement	targets fo	rmulated	by my departi	ment are co	nsiste	nt with the	unive	rsity's n	nission.	
Response Option			Weight	Frequency	Percent		Percer	ıt Resp	onses		Means
Strongly Agree			(1)	42	49.41%						
Agree			(2)	36	42.35%			ı			
Disagree			(3)	4	4.71%						1.57
Strongly Disagree			(4)	1	1.18%	ı					
Not Applicable			(0)	2	2.35%						
						0	25	50	75	100	Question

2 - Please rate the fo											
The results of the ev	aluation of n	ny departi	nent's out	comes with a	chievement	target	s are us	ed to im	prove th	ne depa	rtment.
Response Option			Weight	Frequency	Percent		Perce	ent Resp	onses		Means
Strongly Agree			(1)	35	42.17%						
Agree			(2)	35	42.17%						
Disagree			(3)	8	9.64%						1.74
Strongly Disagree			(4)	3	3.61%						
Not Applicable			(0)	2	2.41%						
			•			0	25	50	75	100	Question
Response Rate	Mean	STD									
83/188 (44.15%)	1.74	0.79									



2 - Please rate the fol	lowing state	ements ac	cording to	their accura	cy.						
Budget preparation a	nd impleme	ntation at	MUW refl	ect the unive	rsity's missi	on.					
Response Option			Weight	Frequency	Percent		Perc	ent Resp	onses		Means
Strongly Agree			(1)	22	26.19%						
Agree			(2)	47	55.95%						
Disagree			(3)	5	5.95%						1.88
Strongly Disagree			(4)	4	4.76%						
Not Applicable			(0)	6	7.14%						
						0	25	50	75	100	Question
Response Rate	Mean	STD	·	·							
84/188 (44.68%)	1.88	0.74									

0.93

2.71

85/188 (45.21%)

$\ensuremath{\mathbf{2}}$ - Please rate the following statements according to their accuracy. Staff salaries are based on appropriate consideration of the education, skills, and knowledge; experience; decision making; autonomy; management of others; and other factors required for the position. **Response Option** Weight Frequency Percent Percent Responses Means Strongly Agree (1) 9 10.59% 2.71 24 Agree (2) 28.24% Disagree (3) 33 38.82% 18 Strongly Disagree (4) 21.18% 1 Not Applicable (0) 1.18% 25 50 75 100 Question Response Rate Mean STD

2 - Please rate the following	lowing state	ements ac	cording to	their accura	су.						
The staff salary levels	and total c	ompensa	tion progr	am are adequ	iate to assui	e positiv	ve staff m	orale	and mo	tivation	1.
Response Option			Weight	Frequency	Percent		Percent	Respo	nses		Means
Strongly Agree			(1)	5	5.88%						2.06
Agree			(2)	14	16.47%						3.06
Disagree			(3)	36	42.35%						
Strongly Disagree			(4)	29	34.12%						
Not Applicable			(0)	1	1.18%	1					
						0	25	50	75	100	Question
Response Rate	Mean	STD					·		·		
85/188 (45.21%)	3.06	0.87									

2 - Please rate the following	lowing state	ments ac	cording to	their accura	су.						
MUW staff members a	are rewarde	d for impr	oving thei	r levels of ed	ucation and	trainin	ıg.				
Response Option			Weight	Frequency	Percent		Percen	t Resp	onses		Means
Strongly Agree	·		(1)	4	4.76%						
Agree			(2)	22	26.19%						2.94
Disagree			(3)	29	34.52%						
Strongly Disagree			(4)	25	29.76%						
Not Applicable			(0)	4	4.76%						
				'		0	25	50	75	100	Question
Response Rate	Mean	STD					·			<u> </u>	
84/188 (44.68%)	2.94	0.89									

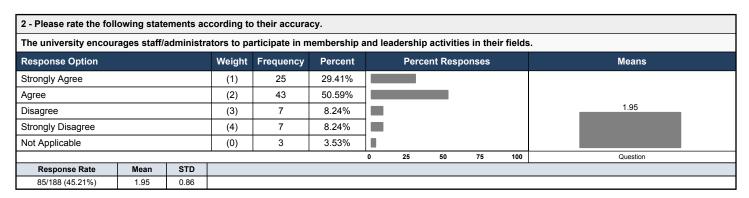
2 - Please rate the fol	lowing state	ments ac	cording to	their accura	cy.						
Staff members are ev	aluated bas	ed upon t	he perforr	nance of duti	es and how	their p	erforma	ance mee	ets the u	niversi	y's established behavioral indicators.
Response Option			Weight	Frequency	Percent		Perc	ent Resp	onses		Means
Strongly Agree			(1)	19	22.35%						
Agree			(2)	48	56.47%						
Disagree			(3)	8	9.41%						2.06
Strongly Disagree			(4)	8	9.41%						
Not Applicable			(0)	2	2.35%						
			•			0	25	50	75	100	Question

Response Option			s evaluate	ed by my supe	ervisor.						
Response Option			Weight	Frequency	Percent		Perc	ent Resp	onses		Means
Strongly Agree			(1)	40	47.06%						
Agree			(2)	42	49.41%						
Disagree			(3)	0	0.00%						1.51
Strongly Disagree			(4)	0	0.00%						
Not Applicable			(0)	3	3.53%						
						0	25	50	75	100	Question

2 - Please rate the fol	lowing state	ements ac	cording to	their accura	cy.						
At least once a year,	my job perf	ormance i	s evaluate	d by those w	hom I super	vise.					
Response Option			Weight	Frequency	Percent		Perc	ent Res	ponses		Means
Strongly Agree			(1)	17	20.99%						
Agree			(2)	24	29.63%						
Disagree			(3)	2	2.47%						1.65
Strongly Disagree			(4)	0	0.00%	1					
Not Applicable			(0)	38	46.91%						
			ı			0	25	50	75	100	Question
Response Rate	Mean	STD						•		,	
81/188 (43.09%)	1.65	0.57									

2 - Please rate the following	owing state	ments ac	cording to	their accura	cy.						
I was given the oppor	tunity to giv	e and rec	eive feedl	oack on my a	nnual perfor	mance	e evalu	ation wit	h my sup	ervisor.	
Response Option			Weight	Frequency	Percent		Per	ent Res	ponses		Means
Strongly Agree			(1)	31	36.47%						
Agree			(2)	45	52.94%						
Disagree			(3)	2	2.35%						1.66
Strongly Disagree			(4)	1	1.18%	1					
Not Applicable			(0)	6	7.06%						
						0	25	50	75	100	Question
Response Rate	Mean	STD									
85/188 (45.21%)	1.66	0.60									

2 - Please rate the fol	lowing state	ments ac	cording to	their accura	су.						
I routinely make char	iges in my j	ob perforr	nance bas	ed upon eval	uations.						
Response Option			Weight	Frequency	Percent		Perc	ent Resp	onses		Means
Strongly Agree			(1)	22	25.88%						
Agree			(2)	49	57.65%						
Disagree			(3)	2	2.35%						1.79
Strongly Disagree			(4)	2	2.35%						
Not Applicable			(0)	10	11.76%						
						0	25	50	75	100	Question
Response Rate	Mean	STD		·		·		·			
85/188 (45.21%)	1.79	0.62									



2 - Please rate the fo	lowing state	ements ac	cording to	their accura	cy.						
The university provid	les adequate	e technolo	gy resour	ces.							
Response Option			Weight	Frequency	Percent		Perc	ent Resp	onses		Means
Strongly Agree			(1)	24	28.24%						
Agree			(2)	56	65.88%						
Disagree			(3)	4	4.71%						1.79
Strongly Disagree			(4)	1	1.18%	ı					
Not Applicable			(0)	0	0.00%	1					
			•			0	25	50	75	100	Question
Response Rate	Mean	STD	·				<u> </u>				
85/188 (45.21%)	1.79	0.58									

2 - Please rate the fol	lowing state	ments ac	cording to	their accura	- Please rate the following statements according to their accuracy.													
The university provid	es adequate	physical	facilities.															
Response Option			Weight	Frequency	Percent		Per	cent Re	sponses	5	Means							
Strongly Agree			(1)	23	27.38%													
Agree			(2)	54	64.29%													
Disagree			(3)	5	5.95%						1.81							
Strongly Disagree			(4)	1	1.19%	1												
Not Applicable			(0)	1	1.19%	1												
						0	25	50	75	100	Question							
Response Rate	Mean	STD																
84/188 (44.68%)	1.81	0.59																

2 - Please rate the fol	lowing state	ements ac	cording to	their accura	cy.						
The university has ac	equate libra	ary/learnir	g resourc	es.							
Response Option			Weight	Frequency	Percent		Perc	ent Res	oonses		Means
Strongly Agree			(1)	34	40.00%						
Agree			(2)	50	58.82%				l		
Disagree			(3)	0	0.00%						1.60
Strongly Disagree			(4)	0	0.00%						
Not Applicable			(0)	1	1.18%	ı					
						0	25	50	75	100	Question
Response Rate	Mean	STD					·				
85/188 (45.21%)	1.60	0.49									

2 - Please rate the fol	lowing state	ments ac	cording to	their accura	су.						
The library's hours of	operation a	re adequ	ate.								
Response Option			Weight	Frequency	Percent		Perc	ent Re	sponses		Means
Strongly Agree			(1)	36	42.86%						
Agree			(2)	44	52.38%						
Disagree			(3)	0	0.00%						1.55
Strongly Disagree			(4)	0	0.00%						
Not Applicable			(0)	4	4.76%						
						0	25	50	75	100	Question
Response Rate	Mean	STD									
84/188 (44.68%)	1.55	0.50			•		•			•	

The library has an ac	equate phys	ical facilit	y to hous	e the necessa	ary library re	sour	es.				
Response Option			Weight	Frequency	Percent		Perc	ent Resp	onses		Means
Strongly Agree			(1)	40	48.19%						
Agree			(2)	40	48.19%						
Disagree			(3)	1	1.20%	ı					1.52
Strongly Disagree			(4)	0	0.00%	1					
Not Applicable			(0)	2	2.41%						
						0	25	50	75	100	Question

2 - Please rate the fol	lowing state	ments ac	cording to	their accura	cy.							
I am familiar with MU	W's policy a	nd proced	dures for I	nandling pers	ons with we	apons	on car	npus.				
Response Option			Weight	Frequency	Percent		Per	cent R	espo	nses		Means
Strongly Agree			(1)	32	38.10%							
Agree			(2)	47	55.95%							
Disagree			(3)	4	4.76%							1.69
Strongly Disagree			(4)	1	1.19%	ı						
Not Applicable			(0)	0	0.00%							
						0	25	50		75	100	Question
Response Rate	Mean	STD										
84/188 (44.68%)	1.69	0.62										

2 - Please rate the foll	owing state	ments ac	cording to	their accura	cy.						
I am familiar with MU\	N's policy a	bout alco	hol and di	rugs on camp	us.						
Response Option			Weight	Frequency	Percent		Perc	ent Res	ponses		Means
Strongly Agree			(1)	36	43.37%						
Agree			(2)	44	53.01%						
Disagree			(3)	3	3.61%						1.60
Strongly Disagree			(4)	0	0.00%	1					
Not Applicable			(0)	0	0.00%	1					
						0	25	50	75	100	Question
Response Rate	Mean	STD					·	·	·	·	
83/188 (44.15%)	1.60	0.56									

2 - Please rate the fol	lowing state	ments ac	cording to	their accura	су.						
MUW conducts regul	ar practice o	drills to pr	epare for	emergency si	ituations.						
Response Option			Weight	Frequency	Percent		Perc	ent Re	sponses		Means
Strongly Agree			(1)	37	43.53%						
Agree			(2)	43	50.59%						
Disagree			(3)	2	2.35%						1.63
Strongly Disagree			(4)	2	2.35%						
Not Applicable			(0)	1	1.18%	ı					
						0	25	50	75	100	Question
Response Rate	Mean	STD									
85/188 (45.21%)	1.63	0.65									

2 - Please rate the fol	lowing state	ements ac	cording to	their accura	cy.						
Sufficient exterior lig	hting exists	for safety									
Response Option			Weight	Frequency	Percent		Per	cent Res	oonses		Means
Strongly Agree			(1)	15	17.86%						
Agree			(2)	45	53.57%						244
Disagree			(3)	19	22.62%						2.14
Strongly Disagree			(4)	4	4.76%						
Not Applicable			(0)	1	1.19%	ı					
			,			0	25	50	75	100	Question
Response Rate	Mean	STD									
84/188 (44.68%)	2.14	0.77									

	on the MOV	V campus	·•								
Response Option			Weight	Frequency	Percent		Perc	ent Resp	onses		Means
Strongly Agree			(1)	20	23.53%						
gree			(2)	52	61.18%				l		
Disagree			(3)	8	9.41%						1.95
Strongly Disagree			(4)	4	4.71%						
lot Applicable			(0)	1	1.18%	1					
						0	25	50	75	100	Question

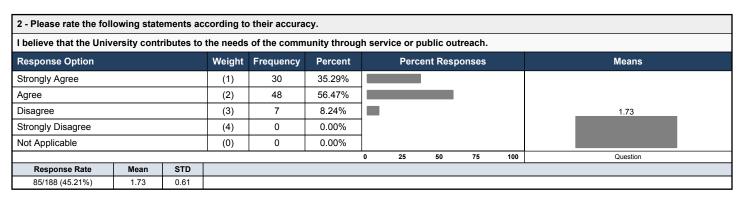
2 - Please rate the fol	lowing state	ments ac	cording to	their accura	су.						
I am aware that the u	niversity ha	s a Behav	ioral Inter	vention Team	(BIT).						
Response Option			Weight	Frequency	Percent		Perce	ent Resp	onses		Means
Strongly Agree			(1)	39	45.88%						
Agree			(2)	39	45.88%						
Disagree			(3)	5	5.88%						1.59
Strongly Disagree			(4)	0	0.00%	1					
Not Applicable			(0)	2	2.35%						
			<u>'</u>			0	25	50	75	100	Question
Response Rate	Mean	STD									
85/188 (45.21%)	1.59	0.61									

2 - Please rate the fol	lowing state	ements ac	cording to	their accura	cy.						
I am aware that the u	niversity ha	s a policy	that proh	ibits sexual m	isconduct.						
Response Option			Weight	Frequency	Percent		Perc	ent Res	ponses		Means
Strongly Agree			(1)	43	50.59%						
Agree			(2)	42	49.41%						
Disagree			(3)	0	0.00%	1					1.49
Strongly Disagree			(4)	0	0.00%	1					
Not Applicable			(0)	0	0.00%	1					
						0	25	50	75	100	Question
Response Rate	Mean	STD									
85/188 (45.21%)	1.49	0.50									

2 - Please rate the fol	lowing state	ements ac	cording to	their accura	су.						
I am aware that the u	niversity ha	s a desigr	ated pers	on to coordin	ate the univ	ersity	's effort	s to elim	inate se	xual mis	sconduct on campus.
Response Option			Weight	Frequency	Percent		Perc	ent Resp	onses		Means
Strongly Agree			(1)	40	47.06%						_
Agree			(2)	44	51.76%						
Disagree			(3)	1	1.18%	ı					1.54
Strongly Disagree			(4)	0	0.00%	1					
Not Applicable			(0)	0	0.00%	1					
			·			0	25	50	75	100	Question
Response Rate	Mean	STD	·								
85/188 (45.21%)	1.54	0.52									

2 - Please rate the foll	owing state	ements ac	cording to	their accura	су.						
I am aware that the ur	iversity's p	olicy on s	exual mis	conduct cove	ers sexual h	arassn	nent, se	exual as	sault, don	nestic v	iolence, dating violence, and stalking.
Response Option			Weight	Frequency	Percent		Perc	ent Res	ponses		Means
Strongly Agree			(1)	41	48.81%						
Agree			(2)	43	51.19%						
Disagree			(3)	0	0.00%	1					1.51
Strongly Disagree			(4)	0	0.00%]					
Not Applicable			(0)	0	0.00%	1					
						0	25	50	75	100	Question
Response Rate	Mean	STD									
84/188 (44.68%)	1.51	0.50									

I am aware that I am	esponsible	for report	ing sexua	l misconduct	of which I h	ave be	en info	med or	have wit	nessed	to the university's Title IX Coordinator.
Response Option			Weight	Frequency	Percent		Perc	ent Resp	onses		Means
Strongly Agree			(1)	41	48.24%						
Agree			(2)	44	51.76%						
Disagree			(3)	0	0.00%	1					1.52
Strongly Disagree			(4)	0	0.00%	1					
Not Applicable			(0)	0	0.00%						
		1			0	25	50	75	100	Question	



nave participated in	one or more	e public se	ervice act	ivities during	the past yea	ır.						
Response Option		Weight	Frequency	Percent		Perc	ent Res	ponses		Means		
Strongly Agree			(1)	17	20.00%							
Agree			(2)	46	54.12%							
Disagree			(3)	15	17.65%						2.07	
Strongly Disagree			(4)	4	4.71%							
lot Applicable			(0)	3	3.53%							
				'		0	25	50	75	100	Question	

2 - Please rate the fol	lowing state	ments ac	cording to	their accura	cy.						
I believe there is dive	rsity among	my peers	s at the un	iversity.							
Response Option			Weight	Frequency	Percent		Perc	ent Res	ponses		Means
Strongly Agree			(1)	20	23.53%						
Agree			(2)	53	62.35%						
Disagree			(3)	8	9.41%						1.95
Strongly Disagree			(4)	4	4.71%						
Not Applicable			(0)	0	0.00%	1					
			•			0	25	50	75	100	Question
Response Rate	Mean	STD									
85/188 (45.21%)	1.95	0.72			_						

2 - Please rate the fol	lowing state	ements ac	cording to	their accura	су.						
I am aware of MUW's	equipment	and inven	tory proce	edures.							
Response Option			Weight	Frequency	Percent		Perc	ent Resp	onses		Means
Strongly Agree			(1)	24	28.24%						
Agree			(2)	52	61.18%				l		
Disagree			(3)	7	8.24%						1.82
Strongly Disagree			(4)	1	1.18%	ı					
Not Applicable			(0)	1	1.18%	ı					
			•			0	25	50	75	100	Question
Response Rate	Mean	STD	<u> </u>						<u> </u>		
85/188 (45.21%)	1.82	0.62									

Response Option		am familiar with the requirements of federal law on the privacy of student records.											
Response Option		Weight	Frequency	Percent	Percent Responses					Means			
Strongly Agree			(1)	40	47.62%								
Agree			(2)	44	52.38%								
Disagree			(3)	0	0.00%	1					1.52		
Strongly Disagree		(4)	0	0.00%	1								
Not Applicable			(0)	0	0.00%	1							
						0	25	50	75	100	Question		

Response Option		Iniversity Relations' internal newsletters, web and social media postings and media boards increase my awareness of MUW's programs and offerings.											
	Response Option			Percent		Perce	ent Resp	onses	Means				
Strongly Agree		(1)	30	35.71%									
Agree		(2)	47	55.95%									
Disagree		(3)	6	7.14%						1.74			
Strongly Disagree		(4)	1	1.19%	1								
Not Applicable		(0)	0	0.00%	1								
		'	'		0	25	50	75	100	Question			

2 - Please rate the following statements according to their accuracy.												
The content and design of MUW publications produced and distributed by MUW are accurate and consistent in describing the university.												
Response Option			Weight	Frequency	Percent	Percent Responses						Means
Strongly Agree			(1)	34	40.48%							
Agree			(2)	42	50.00%							
Disagree			(3)	5	5.95%							1.67
Strongly Disagree			(4)	1	1.19%	1						
Not Applicable			(0)	2	2.38%							
						0	25	50	75	5	100	Question
Response Rate	Mean	STD										
84/188 (44.68%)	1.67	0.65										

