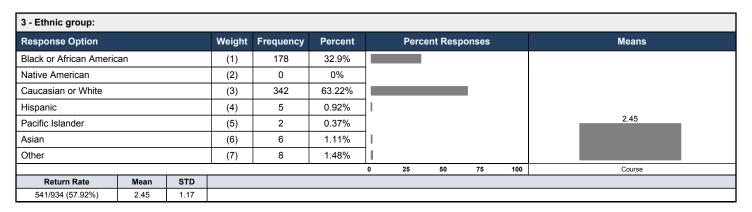
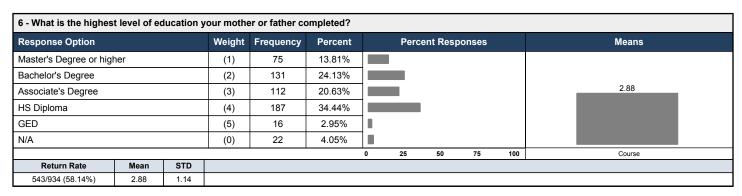


2 - Are you?	! - Are you?													
Response Option	<u> </u>			Frequency	Percent		Perce	nt Resp	onses		Means			
Married			(1)	182	33.7%						1.66			
Single			(2)	358	66.3%									
						0	25	50	75	100	Course			
Return Rate	Mean	STD												
540/934 (57.82%)	1.66	0.47												



4 - What is your gend	4 - What is your gender?													
Response Option			Weight	Frequency	Percent		Perc	ent Resp	onses		Means			
Female			(1)	469	86.85%									
Male		(2)		71	13.15%						1.13			
						0	25	50	75	100	Course			
Return Rate	Mean	STD												
540/934 (57.82%)	1.13	0.34												

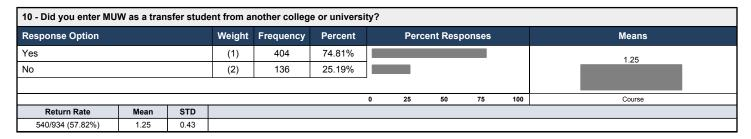
5 - Your degree:											
Response Option			Weight	Frequency	Percent		Per	cent Res	ponses		Means
Associate's Degree			(1)	29	5.34%						
Bachelor's Degree			(2)	445	81.95%						2.08
Master's Degree			(3)	63	11.6%						
Doctorate			(4)	6	1.1%	1					
						0	25	50	75	100	Course
Return Rate	Mean	STD									
543/934 (58.14%)	2.08	0.45									

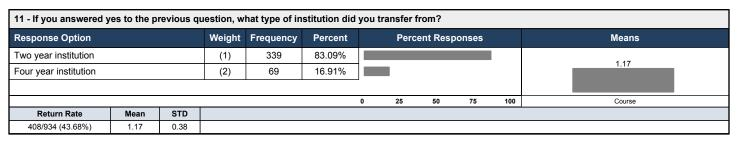


7 - What College is yo	' - What College is your degree from?													
Response Option			Weight	Frequency	Percent		Perce	nt Resp	onses		Means			
Arts & Sciences			(1)	85	15.68%		1				2.93			
Business & Profession	al Studies		(2)	102	18.82%						2.33			
Education & Human So	ciences		(3)	120	22.14%									
Nursing & Speech Lan	guage Patho	logy	(4)	235	43.36%									
						0	25	50	75	100	Course			
Return Rate	Mean	STD												
542/934 (58.03%)	2.93	1.12												

8 - What was your pri	3 - What was your primary status at MUW?													
Response Option	· ·			Frequency	Percent		Perc	ent Resp	onses		Means			
Residence Hall Studer	t		(1)	60	11.07%						2.31			
Commuter Student			(2)	253	46.68%									
Off Campus- Online St	udent		(3)	229	42.25%									
				'		0	25	50	75	100	Course			
Return Rate	Mean	STD	<u> </u>		•					·				
542/934 (58.03%)	2.31	0.66												

Response Option	Weight	Frequency	Percent		Percent Responses	Means
Accounting	(1)	10	1.84%	ı		
Art Teacher Education	(2)	1	0.18%			
Biology	(3)	13	2.39%			
Business Admin. (includes GB, MGT, MKT, MIS)	(4)	67	12.32%			
Business Admin Master's	(5)	8	1.47%	1		
Chemistry	(6)	3	0.55%	1		
Communication	(7)	11	2.02%	ı		
Culinary Arts	(8)	15	2.76%			
Culinology	(9)	2	0.37%	1		
Curriculum & Instruction (Differentiated Instruction)	(10)	1	0.18%			
Educational Leadership-Master's	(11)	5	0.92%	1		
Elementary Education	(12)	20	3.68%			
English	(13)	11	2.02%	ı		
Family Studies	(14)	9	1.65%	ı		
Fine Arts (Graphic Design, Studio Art, Theater)	(15)	13	2.39%	ı		
Fine Arts (Creative Writing) - Master's	(16)	2	0.37%			
General Studies	(17)	15	2.76%			
Gifted Education - Master's	(18)	4	0.74%	1		
Kinesiology	(19)	18	3.31%			
Health Education- Master's	(20)	18	3.31%			
History	(21)	4	0.74%	1		
Interdisciplinary	(22)	6	1.1%	1		
Legal Studies	(23)	10	1.84%	ı		
MS Arts in Teaching	(24)	2	0.37%			
Mathematics	(25)	2	0.37%			
Music	(26)	9	1.65%	ı		
Nursing	(27)	216	39.71%			
Physical Science	(28)	0	0%			
Physical Theater- Master's	(29)	1	0.18%	1		
Political Science	(30)	0	0%	1		
Professional Studies (GB, LGL, HRM, MIS)	(31)	7	1.29%	I		
Psychology	(32)	16	2.94%			
Public Health Education	(33)	47	8.64%			
Public Safety Administration	(34)	0	0%	1		
Reading Literacy - Master's	(35)	1	0.18%	1		
Social Science	(36)	3	0.55%	ı		
Spanish	(37)	3	0.55%	ı		
Speech Language Pathology	(38)	24	4.41%			
Women's Studies	(39)	4	0.74%	11		



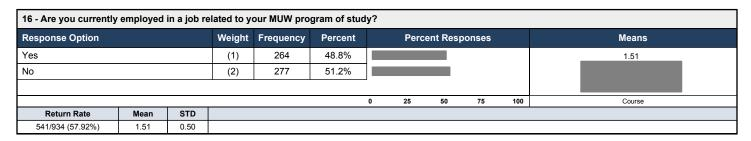


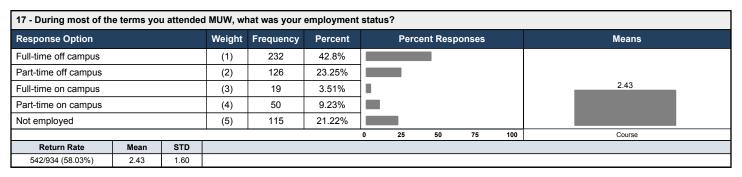
12 - During most of th	e terms you	ı attended	MUW, yo	ur student st	atus was:						
Response Option			Weight	Frequency	Percent		Perce	ent Resp	onses		Means
Full-time (Undergrad 12 Graduate 9 hrs. or more		е;	(1)	515	95.19%						1.05
	Part-time (Undergrad less than 12 hrs; Graduate less than 9 hrs.)		(2)	26	4.81%						
	•					0	25	50	75	100	Course
Return Rate	Return Rate Mean STD										
541/934 (57.92%)	1.05	0.21									

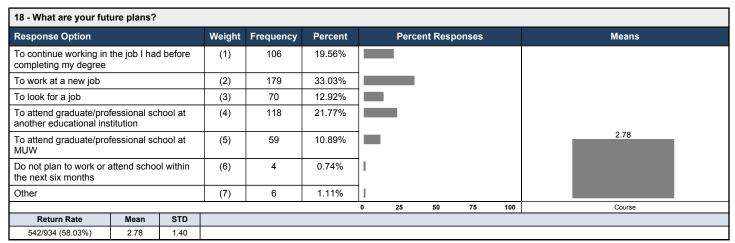
13 - While attending M	13 - While attending MUW, when did you take most of your courses?													
Response Option			Weight	Frequency	Percent		Perc	ent Res	oonses		Means			
During the day			(1)	285	52.39%						1.92			
During the evening			(2)	19	3.49%						1.02			
Online			(3)	240	44.12%									
						0	25	50	75	100	Course			
Return Rate	Mean	STD	·					·						
544/934 (58.24%)	1.92	0.98												

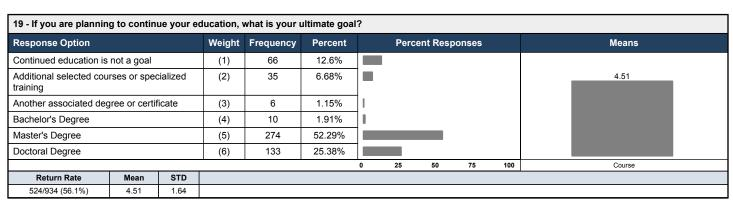
14 - While attending I	14 - While attending MUW, when would you have preferred to take most of your courses?													
Response Option	· · ·				Percent		Perce	nt Resp	onses		Means			
During the day			(1)	264	48.71%						1.99			
During the evening			(2)	22	4.06%									
Online			(3)	256	47.23%									
			•			0	25	50	75	100	Course			
Return Rate	Mean	STD												
542/934 (58.03%)	1.99	0.98												

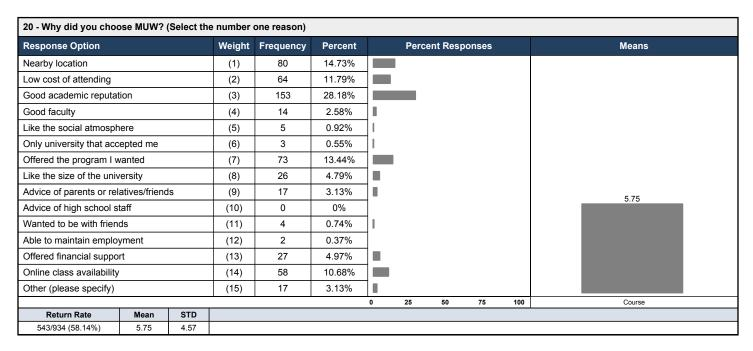
15 - For your degree,	5 - For your degree, if you were required to take an online class would you have preferred to take an on-campus section instead?													
Response Option			Weight	Frequency	Percent		Perc	ent Res	onses		Means			
Yes			(1)	162	29.89%						1.64			
No			(2)	286	52.77%									
N/A			(0)	94	17.34%									
						0	25	50	75	100	Course			
Return Rate	Mean	STD		•		<u> </u>			<u> </u>		_			
542/934 (58.03%)	1.64	0.48												







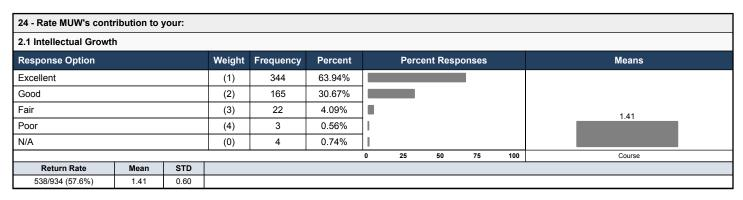




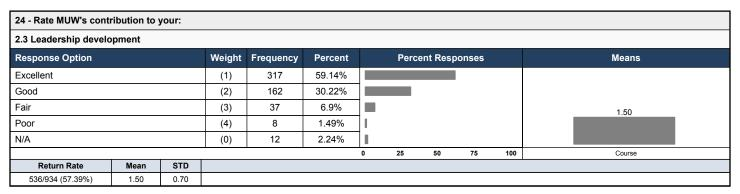
21 - Do you know wha	21 - Do you know what Title IX means?													
Response Option			Weight	Frequency	Percent		Perc	ent Resp	onses		Means			
Yes			(1)	438	80.81%						1.19			
No			(2)	104	19.19%						1.19			
						0	25	50	75	100	Course			
Return Rate	Mean	STD												
542/934 (58.03%)	1.19	0.39												

22 - Are you aware th	22 - Are you aware that MUW has a sexual misconduct policy?													
Response Option			Weight	Frequency	Percent		Perc	ent Resp	onses		Means			
Yes			(1)	525	97.22%									
No			(2)	15	2.78%						1.03			
						0	25	50	75	100	Course			
Return Rate	Mean	STD												
540/934 (57.82%)	1.03	0.16												

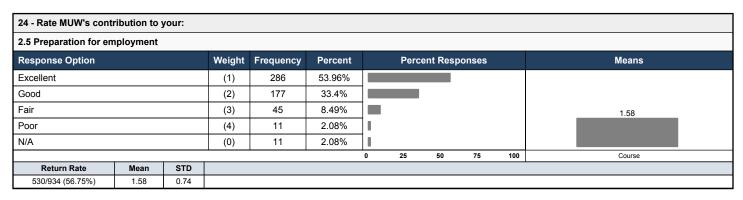
23 - Are you aware of	how to file	a sexual r	nisconduc	t report?							
Response Option			Weight	Frequency	Percent		Perc	ent Resp	onses		Means
Yes			(1)	429	79.59%						1.20
No			(2)	110	20.41%						1.20
						0	25	50	75	100	Course
Return Rate	Mean	STD									
539/934 (57.71%)	1.20	0.40									



2.2 Interpersonal (so	cial) skills									
Response Option		Weight	Frequency	Percent		Perc	ent Resp	onses		Means
Excellent		(1)	290	54.72%						
Good		(2)	165	31.13%						
Fair		(3)	43	8.11%						1.56
Poor		(4)	11	2.08%	ı					
N/A		(0)	21	3.96%						
		ı			0	25	50	75	100	Course



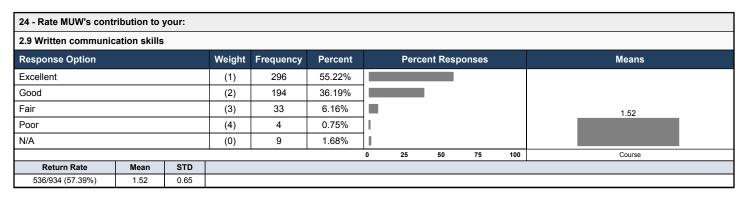
24 - Rate MUW's con	ribution to	our:									
2.4 Involvement in co	mmunity se	rvice									
Response Option			Weight	Frequency	Percent		Perc	ent Res	onses		Means
Excellent			(1)	240	45.37%						
Good			(2)	161	30.43%						
Fair			(3)	73	13.8%						1.73
Poor			(4)	17	3.21%						
N/A			(0)	38	7.18%						
				'		0	25	50	75	100	Course
Return Rate	Mean	STD									
529/934 (56.64%)	1.73	0.84			-						



24 - Rate MUW's cont	ribution to	your:									
2.6 Preparation for fu	rther educa	tion in so	me profes	sional, scient	ific, or scho	larly f	ield				
Response Option			Weight	Frequency	Percent		Perc	ent Resp	onses		Means
Excellent			(1)	326	60.93%						
Good			(2)	163	30.47%						
Fair			(3)	29	5.42%						1.46
Poor			(4)	7	1.31%	ı					1.40
N/A			(0)	10	1.87%	ı					
			ı	'		0	25	50	75	100	Course
Return Rate	Mean	STD									
535/934 (57.28%)	1.46	0.66									

24 - Rate MUW's cont	ribution to y	our:									
2.7 General knowledg	e of differe	nt areas o	fstudy								
Response Option			Weight	Frequency	Percent		Perc	ent Res	ponses		Means
Excellent			(1)	292	54.99%						
Good			(2)	186	35.03%						
Fair			(3)	36	6.78%						1.54
Poor			(4)	8	1.51%	ı					
N/A			(0)	9	1.69%	ı					
			•			0	25	50	75	100	Course
Return Rate	Mean	STD									
531/934 (56.85%)	1.54	0.69									

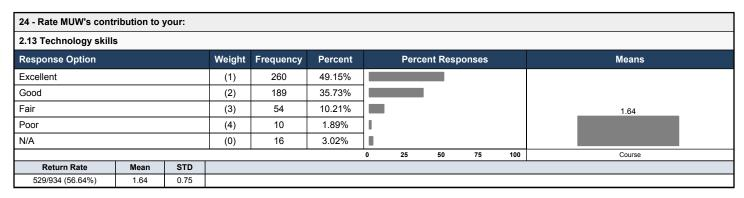
24 - Rate MUW's cont	ribution to	our:									
2.8 Exposure to art, li	terature, m	ısic, dran	a and oth	er cultural ev	ents						
Response Option			Weight	Frequency	Percent		Perc	ent Res	oonses		Means
Excellent			(1)	237	45.75%						
Good			(2)	160	30.89%						
Fair			(3)	60	11.58%						1.70
Poor			(4)	17	3.28%						
N/A			(0)	44	8.49%						
			•			0	25	50	75	100	Course
Return Rate	Mean	STD			_						
518/934 (55.46%)	1.70	0.82									



24 - Rate MUW's cont	ribution to	your:									
2.10 Oral communica	tion skills										
Response Option			Weight	Frequency	Percent		Perce	ent Resp	onses		Means
Excellent			(1)	283	53.1%						
Good			(2)	194	36.4%						
Fair			(3)	38	7.13%						1.54
Poor			(4)	4	0.75%	ı					
N/A			(0)	14	2.63%						
			1			0	25	50	75	100	Course
Return Rate	Mean	STD	•		_						
533/934 (57.07%)	1.54	0.66									

24 - Rate MUW's con	tribution to	your:									
2.11 Understanding of	f the scient	ific metho	d								
Response Option			Weight	Frequency	Percent		Perc	ent Resp	onses		Means
Excellent			(1)	258	48.41%						
Good			(2)	179	33.58%						
Fair			(3)	47	8.82%						1.61
Poor			(4)	10	1.88%	ı					
N/A			(0)	39	7.32%						
						0	25	50	75	100	Course
Return Rate	Mean	STD	·				·	·			
533/934 (57.07%)	1.61	0.74									

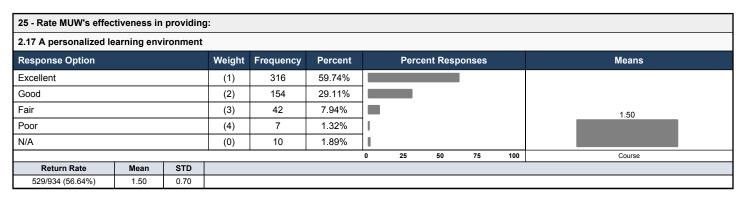
24 - Rate MUW's con	ribution to	our:									
2.12 Awareness of ot	her philoso <sub>l</sub>	ohies, cul	tures, and	ways of life							
Response Option			Weight	Frequency	Percent		Perce	nt Resp	onses		Means
Excellent			(1)	268	50.38%						
Good			(2)	194	36.47%						
Fair			(3)	48	9.02%						1.59
Poor			(4)	5	0.94%	ı					
N/A			(0)	17	3.2%						
				'		0	25	50	75	100	Course
Return Rate	Mean	STD	•								
532/934 (56.96%)	1.59	0.70			-					-	



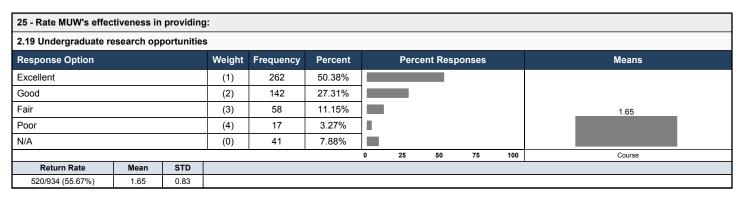
2.14 Instruction in yo	ur major									
Response Option		Weight	Frequency	Percent		Perc	ent Resp	onses		Means
Excellent		(1)	367	68.34%						
Good		(2)	142	26.44%						
Fair		(3)	23	4.28%						1.37
Poor		(4)	3	0.56%	ı					1.37
N/A		(0)	2	0.37%	1					
			'		0	25	50	75	100	Course

25 - Rate MUW's effect	tiveness in	providing	j:								
2.15 Quality faculty-st	udent inter	action									
Response Option			Weight	Frequency	Percent		Perc	ent Res	sponses		Means
Excellent			(1)	359	66.98%						
Good			(2)	136	25.37%						
Fair			(3)	32	5.97%						1.41
Poor			(4)	6	1.12%	ı					1.41
N/A			(0)	3	0.56%	ı					
			•			0	25	50	75	100	Course
Return Rate	Mean	STD									
536/934 (57.39%)	1.41	0.66							<u> </u>		

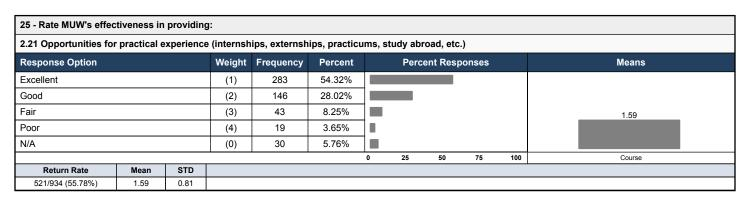
25 - Rate MUW's effe	ctiveness in	providing	g:								
2.16 Instruction in ge	neral educa	tion									
Response Option			Weight	Frequency	Percent		Perc	ent Resp	onses		Means
Excellent			(1)	310	58.71%						
Good			(2)	162	30.68%						
Fair			(3)	37	7.01%						1.49
Poor			(4)	6	1.14%	ı					
N/A			(0)	13	2.46%						
				'		0	25	50	75	100	Course
Return Rate	Mean	STD									
528/934 (56.53%)	1.49	0.68			-						

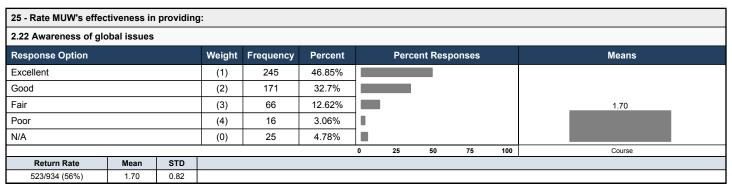


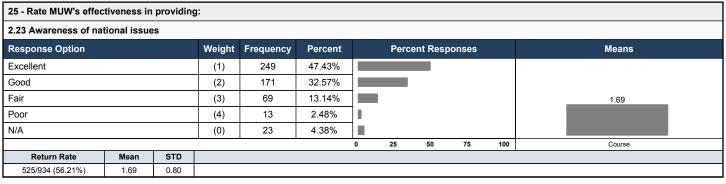
25 - Rate MUW's effe	ctiveness in	providing	j:								
2.18 Quality of instru	ction in onli	ne course	s compar	ed to tradition	nal classroo	m sett	ing				
Response Option			Weight	Frequency	Percent		Perc	ent Resp	onses		Means
Excellent			(1)	292	54.99%						
Good			(2)	164	30.89%						
Fair			(3)	47	8.85%						1.58
Poor			(4)	13	2.45%						
N/A			(0)	15	2.82%						
						0	25	50	75	100	Course
Return Rate	Mean	STD	•								
531/934 (56.85%)	1.58	0.76									



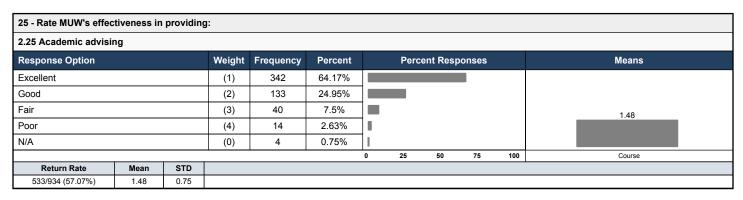
25 - Rate MUW's effect	ctiveness in	providing	j:								
2.20 Service learning	( applied cl	ass conte	nt to iden	tified commu	nity problem	s)					
Response Option			Weight	Frequency	Percent		Perc	ent Res	ponses		Means
Excellent			(1)	281	53.42%						
Good			(2)	162	30.8%						
Fair			(3)	49	9.32%						1.58
Poor			(4)	10	1.9%	ı					
N/A	N/A		(0)	24	4.56%						
						0	25	50	75	100	Course
Return Rate	Mean	STD									
526/934 (56.32%)	1.58	0.75									







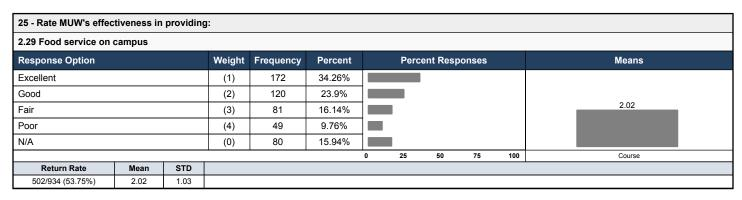
25 - Rate MUW's effect	tiveness in	providing	j:								
2.24 An engaging lear	ning enviro	nment									
Response Option			Weight	Frequency	Percent		Perc	ent Resp	onses		Means
Excellent			(1)	305	57.77%						
Good			(2)	163	30.87%						
Fair			(3)	38	7.2%						1.52
Poor			(4)	9	1.7%	ı					
N/A			(0)	13	2.46%						
						0	25	50	75	100	Course
Return Rate	Mean	STD									
528/934 (56.53%)	1.52	0.71		-							



0.00 0	_										
2.26 Career services											
Response Option			Weight	Frequency	Percent		Perce	ent Resp	onses		Means
Excellent			(1)	256	49.14%						_
Good			(2)	150	28.79%						
Fair			(3)	59	11.32%						1.66
Poor			(4)	16	3.07%						
N/A			(0)	40	7.68%						
			•			0	25	50	75	100	Course
Return Rate	Mean	STD									
521/934 (55.78%)	1.66	0.82									

25 - Rate MUW's effec	tiveness in	providing	j:								
2.27 Counseling servi	ces										
Response Option			Weight	Frequency	Percent		Per	cent Res	ponses		Means
Excellent			(1)	246	48.05%						
Good			(2)	131	25.59%						
Fair			(3)	55	10.74%						1.64
Poor			(4)	15	2.93%						
N/A			(0)	65	12.7%						
			•			0	25	50	75	100	Course
Return Rate	Mean	STD									
512/934 (54.82%)	1.64	0.82	<u>-</u>	•	•			<u> </u>			

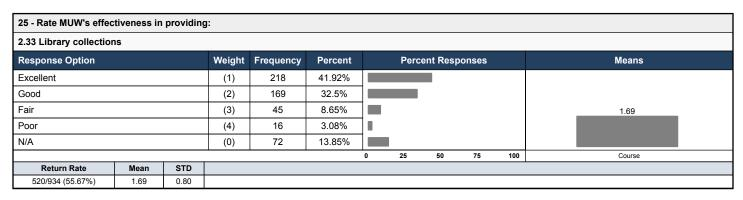
25 - Rate MUW's effect	ctiveness in	providing	j:								
2.28 Services for con	muter stud	ents (awa	reness of	campus even	ts, lounges,	etc.)					
Response Option	· ·				Percent		Perc	ent Resp	onses		Means
Excellent			(1)	224	44.09%						
Good			(2)	128	25.2%						
Fair			(3)	58	11.42%						1.79
Poor			(4)	37	7.28%						
N/A			(0)	61	12.01%						
			1	'		0	25	50	75	100	Course
Return Rate	Mean	STD	•		_						
508/934 (54.39%)	1.79	0.96									



	t sei vices	(e.g. math	, reading,	and writing la	abs; tutorial	suppo	rt; and	remedial	courses	s)	
Response Option			Weight	Frequency	Percent		Perc	ent Resp	onses		Means
Excellent			(1)	223	44.07%						
Good			(2)	156	30.83%						
air			(3)	43	8.5%						1.63
Poor			(4)	10	1.98%	ı					
I/A			(0)	74	14.62%						
				'		0	25	50	75	100	Course

25 - Rate MUW's effect	tiveness in	providing	j:								
2.31 Registration											
Response Option			Weight	Frequency	Percent		Perc	ent Res	ponses		Means
Excellent			(1)	304	57.14%						
Good			(2)	177	33.27%						
Fair			(3)	39	7.33%						1.52
Poor			(4)	7	1.32%	ı					
N/A			(0)	5	0.94%	ı					
						0	25	50	75	100	Course
Return Rate	Mean	STD									
532/934 (56.96%)	1.52	0.69						<u>-</u>	<u>-</u>		

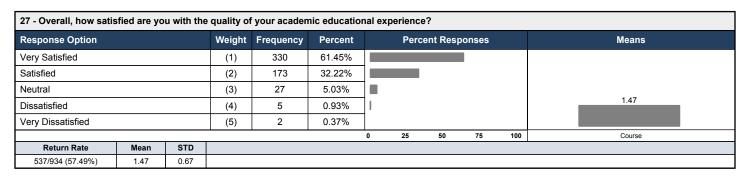
25 - Rate MUW's effect	tiveness in	providing	j:								
2.32 Campus sponso	red recreati	onal activ	ities								
Response Option			Weight	Frequency	Percent		Perc	ent Resp	onses		Means
Excellent			(1)	220	44.18%						
Good			(2)	149	29.92%						
Fair			(3)	41	8.23%						1.61
Poor			(4)	8	1.61%	ı					
N/A	I/A		(0)	80	16.06%		l				
				'		0	25	50	75	100	Course
Return Rate	Mean	STD									
498/934 (53.32%)	1.61	0.74			-						

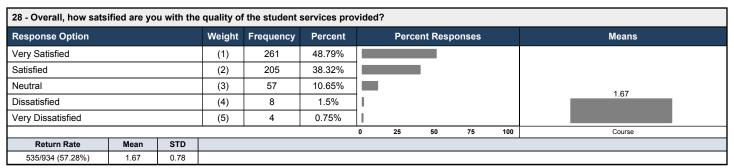


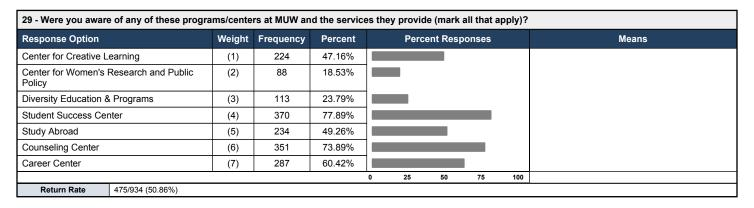
2.34 My present attitu	ide toward n	ny degree	major								
Response Option			Weight	Frequency	Percent		Perc	ent Resp	onses		Means
Excellent			(1)	369	69.36%						
Good			(2)	133	25%						
Fair			(3)	21	3.95%						1.36
Poor			(4)	6	1.13%	1					1.36
N/A			(0)	3	0.56%	1					
				'		0	25	50	75	100	Course

25 - Rate MUW's effect	tiveness in	providing	:								
2.35 My overall colleg	iate experie	ence									
Response Option			Weight	Frequency	Percent		Perc	ent Res	ponses		Means
Excellent			(1)	330	62.38%						
Good			(2)	164	31%						
Fair			(3)	25	4.73%						1.45
Poor			(4)	8	1.51%	ı					1.45
N/A			(0)	2	0.38%	1					
			•			0	25	50	75	100	Course
Return Rate	Mean	STD									
529/934 (56.64%)	1.45	0.66									

26 - How many extra-	curricular a	ctivities (	SGA, Soci	al Clubs, etc.)	were you ir	ivolve	d in?				
Response Option			Weight	Frequency	Percent		Perce	nt Res	ponses		Means
None			(1)	285	52.97%						
1 to 3			(2)	216	40.15%			1			
4 to 6			(3)	25	4.65%						1.56
7 or more			(4)	12	2.23%	ı					
						0	25	50	75	100	Course
Return Rate	Mean	STD	<u> </u>		•		<u> </u>		<u> </u>		
538/934 (57.6%)	1.56	0.69									

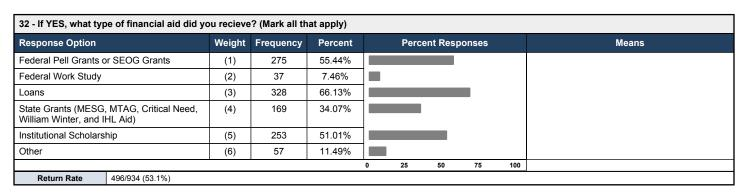


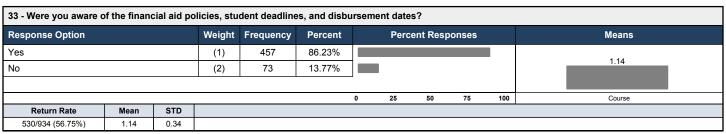




30 - Do you plan to join the MUW Alumni Association?												
Response Option			Weight	Frequency	Percent		Percent Responses				Means	
Yes			(1)	323	61.06%				1		1.39	
No			(2)	206	38.94%							
						0	25	50	75	100	Course	
Return Rate	Mean	STD										
529/934 (56.64%)	1.39	0.49										

31 - Did you receive any financial assistance while attending MUW?												
Response Option			Weight	Frequency	Percent		Percent Responses				Means	
Yes			(1)	478	90.19%							
No			(2)	52	9.81%						1.10	
						0	25	50	75	100	Course	
Return Rate	Mean	STD								u u		
530/934 (56.75%)	1.10	0.30										





34 - Overall, how would you rate the financial aid process (from application to receipt of funds)											
Response Option			Weight	Frequency	Percent		Perc	ent Resp	onses		Means
Excellent			(1)	245	45.79%						
Good Fair			(2)	178	33.27%						
			(3)	68	12.71%						1.70
Poor		(4)	14	2.62%							
N/A			(0)	30	5.61%						
			•			0	25	50	75	100	Course
Return Rate	Mean	STD							<u> </u>		
535/934 (57.28%)	1.70	0.80									

35 - Overall, how would you rate the registrar processes (including updating personal/academic information, adding/dropping classes, degree audit processing, applying for graduation, transcript processing, etc.)?												
Response Option			Weight	Frequency	Percent	Percent Responses					Means	
Excellent			(1)	281	52.52%							
Good			(2)	196	36.64%							
Fair Poor		(3)	43	8.04%						1.61		
		(4)	15	2.8%								
			•			0	25	50	75	100	Course	
Return Rate	Mean	STD	•									
535/934 (57.28%)	1.61	0.75										