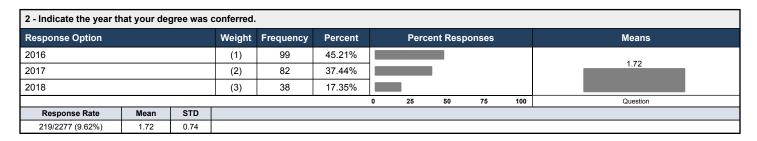
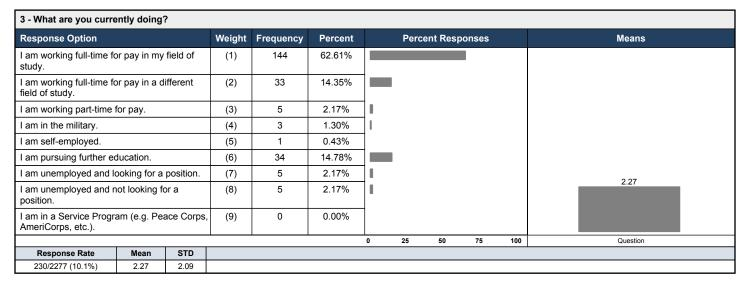
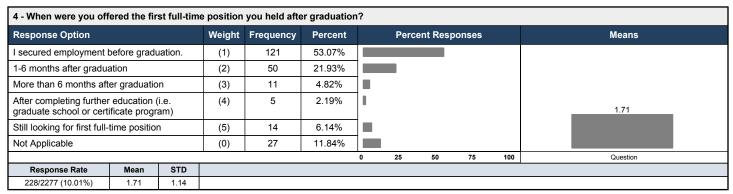
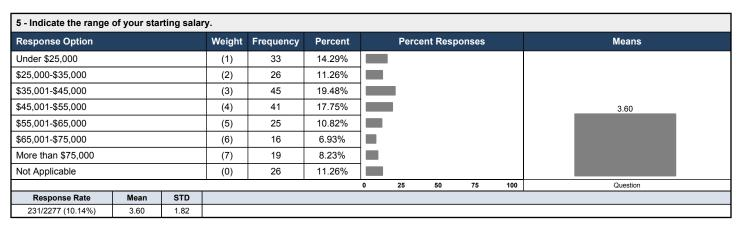
1 - Indicate your major field of study.				
Response Option	Weight	Frequency	Percent	
Accounting	(1)	3	1.29%	I
Art Education	(2)	0	0.00%	
Biology	(3)	6	2.59%	
Business Admin. – BS (ENT, GB, HCM, HRM, MGT, MKT, MIS)	(4)	22	9.48%	
Business Admin. – BAS (ENT, Culinary Arts, GB, HCM, HRM, Legal Admin., MGT, MIS, MKT)	(5)	6	2.59%	1
Business Admin. – Master's	(6)	2	0.86%	
Chemistry	(7)	1	0.43%	
Communication	(8)	7	3.02%	
Creative Writing – Master's	(9)	2	0.86%	l
Culinary Arts	(10)	6	2.59%	I
Culinary Science/Culinology	(11)	0	0.00%	
Education – Master's	(12)	2	0.86%	I
Educational Leadership – Master's	(13)	1	0.43%	
Elementary Education	(14)	6	2.59%	I
English (Creative Writing)	(15)	3	1.29%	I
Family Studies	(16)	0	0.00%	
Fine Arts (Studio Art, Studio Graphic)	(17)	1	0.43%	
General Studies	(18)	5	2.16%	1
Gifted Education – Master's	(19)	1	0.43%	
Health Education – Master's	(20)	1	0.43%	
History (Public History)	(21)	2	0.86%	1
Interdisciplinary Studies	(22)	1	0.43%	•
Kinesiology (Exercise Science, Exercise Science – Pre-PT, Exercise Science – Pre- OT)	(23)	5	2.16%	ı
Legal Studies	(24)	4	1.72%	I
Mathematics	(25)	3	1.29%	I
Music (Music Therapy, Music Education, Music Composition)	(26)	1	0.43%	
Nursing – ASN	(27)	13	5.60%	
Nursing – BSN	(28)	95	40.95%	
Nursing – MSN	(29)	4	1.72%	I
Nursing – DNP	(30)	0	0.00%	
Physical Sciences	(31)	0	0.00%	
Physical Theatre – Master's	(32)	3	1.29%	I
Political Science	(33)	2	0.86%	I
Professional Studies	(34)	0	0.00%	
Psychology	(35)	8	3.45%	
Public Health Education	(36)	4	1.72%	I
Public Health – Master's	(37)	1	0.43%	
Public Safety Administration	(38)	0	0.00%	
Reading/Literacy - Master's	(39)	0	0.00%	
Secondary Teacher Education (MAT) – Master's	(40)	0	0.00%	
Social Sciences	(41)	0	0.00%	
Spanish	(42)	0	0.00%	
Speech Language Pathology – BS	(43)	3	1.29%	I
Speech Language Pathology – Master's	(44)	7	3.02%	
Theatre (Theatre Education)	(45)	1	0.43%	
Women's Leadership – Master's	(46)	0	0.00%	
Women's Studies	(47)	0	0.00%	


			0	25	50	75	100	Question
Response Rate	Mean	STD						
232/2277 (10.19%)	22.47	11.14						

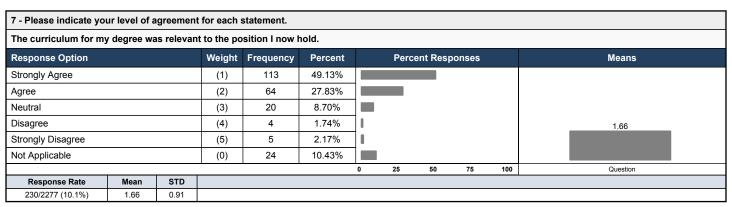






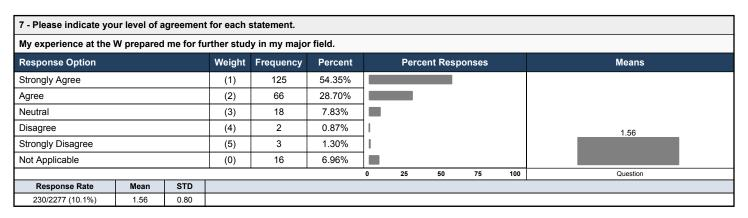






7 - Please indicate yo	ur level of a	greement	for each	statement.							
My experience at the	W prepared	me for pr	ofessiona	ıl employmen	t in my field.						
Response Option			Weight	Frequency	Percent		Perc	ent Resp	onses		Means
Strongly Agree			(1)	115	50.22%						
Agree			(2)	66	28.82%						
Neutral			(3)	24	10.48%						
Disagree			(4)	6	2.62%						1.70
Strongly Disagree			(5)	5	2.18%	1					
Not Applicable			(0)	13	5.68%						
						0	25	50	75	100	Question
Response Rate	Mean	STD									
229/2277 (10.06%)	1.70	0.94									

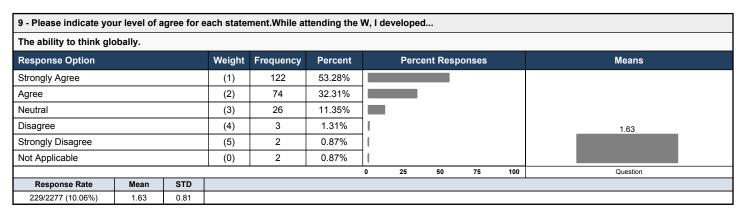
7 - Please indicate yo	ur level of a	greement	for each	statement.							
My experience at the	W enabled	me to con	pete effe	ctively with co	olleagues ed	ucate	d elsew	here.			
Response Option			Weight	Frequency	Percent		Perc	ent Res	oonses		Means
Strongly Agree			(1)	120	52.40%						
Agree			(2)	67	29.26%						
Neutral			(3)	20	8.73%						
Disagree			(4)	2	0.87%	1					1.62
Strongly Disagree			(5)	5	2.18%						
Not Applicable			(0)	15	6.55%						
						0	25	50	75	100	Question
Response Rate	Mean	STD									
229/2277 (10.06%)	1.62	0.87									



Response Option			Weight	Frequency	Percent		Perce	ent Resp	onses		Means
I have enrolled/graduat undergraduate degree		er	(1)	11	4.78%						
I have enrolled/graduat degree program.	ed in a mas	ter's	(2)	46	20.00%						0.44
I have enrolled/graduat degree program. (i.e. J			(3)	7	3.04%						2.11
I have enrolled/graduat degree program.	ed in a doct	oral	(4)	6	2.61%						
Not Applicable			(0)	160	69.57%						
						0	25	50	75	100	Question
Response Rate	Mean	STD									
230/2277 (10.1%)	2.11	0.77									

9 - Please indicate yo	ur level of a	gree for e	ach state	ment.While at	tending the	W, I de	evelope	ed			
The ability to commun	nicate effec	tively, bot	h orally a	nd in written 1	orm.						
Response Option			Weight	Frequency	Percent		Per	cent Res	oonses		Means
Strongly Agree			(1)	140	60.87%						
Agree			(2)	64	27.83%						
Neutral			(3)	21	9.13%						
Disagree			(4)	3	1.30%	ı					1.53
Strongly Disagree			(5)	2	0.87%	1					
Not Applicable			(0)	0	0.00%						
						0	25	50	75	100	Question
Response Rate	Mean	STD									
230/2277 (10.1%)	1.53	0.79	-	•				-		-	·

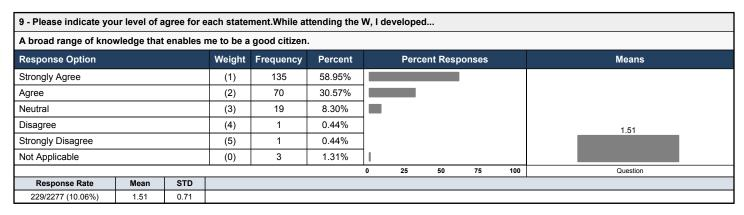
9 - Please indicate yo	ur level of a	gree for e	each state	ment.While at	tending the	W, I de	evelope	d			
The ability to analyze	and evalua	te contra	dictory poi	nts of view.							
Response Option			Weight	Frequency	Percent		Perc	ent Res	onses		Means
Strongly Agree			(1)	127	55.22%						
Agree			(2)	79	34.35%						
Neutral			(3)	19	8.26%						
Disagree			(4)	1	0.43%						1.55
Strongly Disagree			(5)	1	0.43%						
Not Applicable			(0)	3	1.30%	ı					
				'		0	25	50	75	100	Question
Response Rate	Mean	STD									
230/2277 (10.1%)	1.55	0.70					•	•		•	



9 - Please indicate yo	ur level of a	gree for e	ach state	ment.While at	tending the	W, I de	evelope	d			
The ability to analyze	and interpr	et data to	define an	d solve probl	ems.						
Response Option			Weight	Frequency	Percent		Perc	ent Res	ponses		Means
Strongly Agree			(1)	129	56.33%						
Agree			(2)	78	34.06%						
Neutral			(3)	19	8.30%						
Disagree			(4)	1	0.44%						1.54
Strongly Disagree			(5)	1	0.44%						
Not Applicable			(0)	1	0.44%						
						0	25	50	75	100	Question
Response Rate	Mean	STD	·					·	·	·	
229/2277 (10.06%)	1.54	0.70									

The ability to demons	trate quanti	tative liter	асу.								
Response Option			Weight	Frequency	Percent		Perc	ent Resp	onses		Means
Strongly Agree			(1)	114	49.78%						
Agree			(2)	75	32.75%						
Neutral			(3)	30	13.10%						
Disagree			(4)	4	1.75%	ı					1.67
Strongly Disagree			(5)	1	0.44%						
Not Applicable			(0)	5	2.18%	ı					
						0	25	50	75	100	Question

An increased awaren	ess of ethic	al respons	ibility.								
Response Option			Weight	Frequency	Percent		Perc	ent Resp	onses		Means
Strongly Agree			(1)	137	59.83%						
Agree			(2)	68	29.69%						
Neutral			(3)	19	8.30%						
Disagree			(4)	2	0.87%	1					1.51
Strongly Disagree			(5)	1	0.44%	1					1.01
Not Applicable			(0)	2	0.87%	1					
						0	25	50	75	100	Question



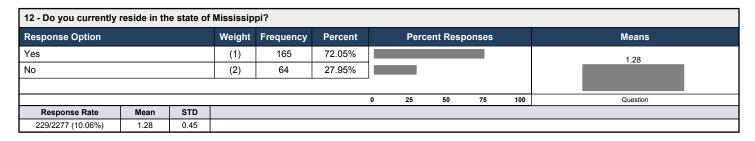
he ability to work in	teams.									
Response Option		Weight	Frequency	Percent		Perc	ent Resp	onses		Means
Strongly Agree		(1)	137	60.35%						
Agree		(2)	68	29.96%						
leutral		(3)	16	7.05%						
Disagree		(4)	3	1.32%	ı					1.53
Strongly Disagree		(5)	3	1.32%	ı					1.00
lot Applicable		(0)	0	0.00%	1					
			'		0	25	50	75	100	Question

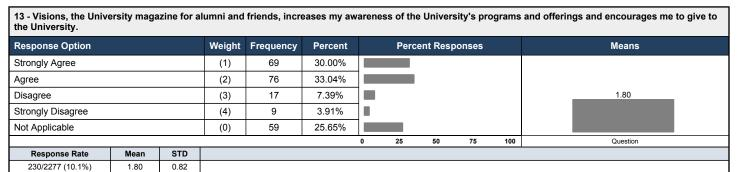
10 - What is your gen	der?										
Response Option			Weight	Frequency	Percent		Perc	ent Res <sub>l</sub>	onses		Means
Female			(1)	201	87.39%						4.40
Male			(2)	29	12.61%						1.13
						0	25	50	75	100	Question
Response Rate	Mean	STD									
230/2277 (10.1%)	1.13	0.33									

11 - What is your ethnicity? (Select All that Apply)										
Response Option	Weight	Frequency	Percent	Perc	ent Resp	onses		Means		
Black or African American	(1)	57	24.78%							
American Indian or Alaska Native	(2)	1	0.43%							
White	(3)	172	74.78%							
Hispanic/Latino	(4)	1	0.43%							
Native Hawaiian or Other Pacific Islander	(5)	1	0.43%							
Asian	(6)	1	0.43%							
	•			0 25	50	75	100			
Response Rate 230/2277 (10.1%)		•		•			•			

1.80

0.82





14 - Are you a member of the Alumni Association?											
Response Option			Weight	Frequency	Percent		Perce	nt Resp	onses		Means
Yes			(1)	90	39.65%						1.60
No			(2)	137	60.35%						
						0	25	50	75	100	Question
Response Rate	Mean	STD									
227/2277 (9.97%)	1.60	0.49									

15 - Are you interested in attending alumni events in your area?											
Response Option		Weight	Frequency	Percent		Percent Responses				Means	
Yes			(1)	95	41.67%						1.58
No			(2)	133	58.33%						
						0	25	50	75	100	Question
Response Rate	Mean	STD									
228/2277 (10.01%)	1.58	0.49									

16 - Are you interested in becoming involved with a local alumni chapter?Contact: developmentandalumni@muw.edu or (662)329-7148 or 1(877)462-8439 ext. 7148											
Response Option			Weight	Frequency	Percent		Perce	ent Resp	onses		Means
Yes			(1)	64	29.09%						1.71
No			(2)	156	70.91%						
			•	,		_					
						0	25	50	75	100	Question
Response Rate	Mean	STD									
220/2277 (9.66%)	1.71	0.46									